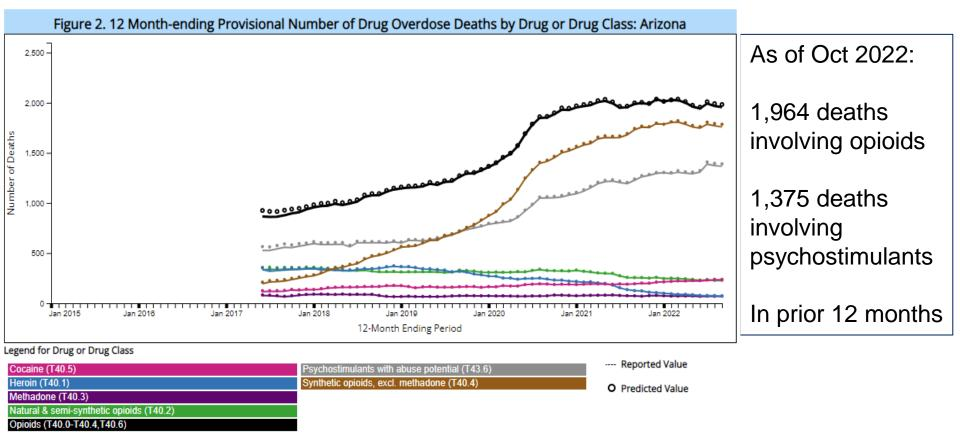
An Update on Arizona Overdose Trends

April 5, 2023

Sheila Sjolander, Deputy Director Public Health Services



CDC 12 Month-ending Provisional Drug Overdoses

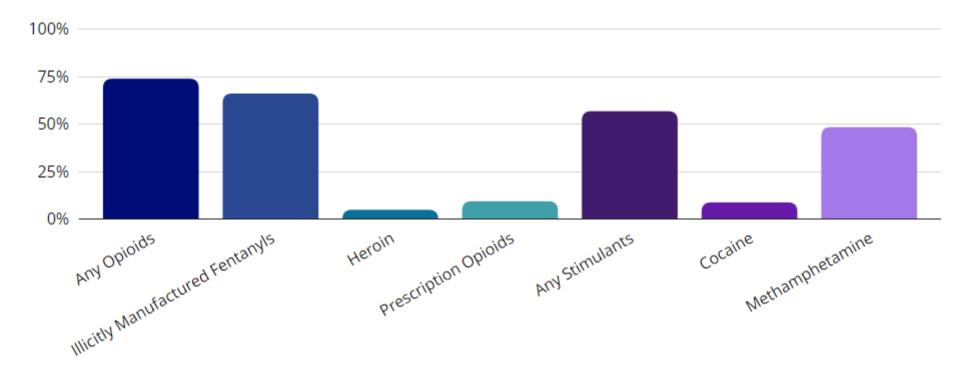


Total Number of Reported Overdose Deaths in Past 12 Months in Arizona

- Oct 2020: 2,615
- Oct 2021: 2,728
- Oct 2022: 2,726

Source: https://www.cdc.gov/nchs/nvss/vsrr/drug-overdose-data.htm (3/23/2023)

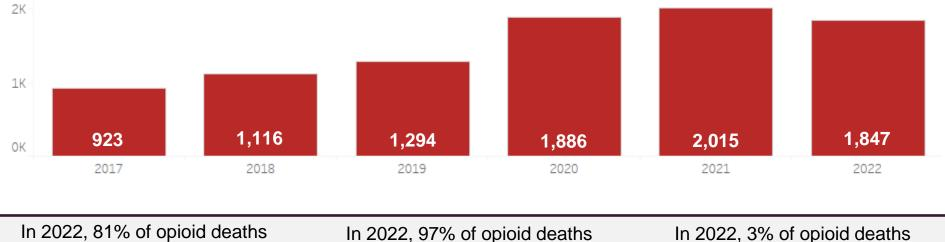
Of all drug overdose deaths in 2021, 74% involved at least one opioid and 57% involved at least one stimulant.



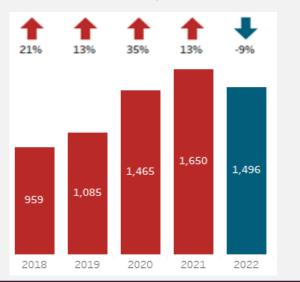
Source: https://www.cdc.gov/drugoverdose/fatal/dashboard/index.html (2021)

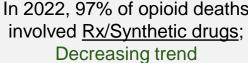
Approximately 5 Arizonans a day died from opioids in 2022

Opioid deaths in Arizona by year, All Years *Data may not be complete for the last 4 months



involved <u>multiple drugs;</u> Decreasing trend





63%

1,669

2020

14%

1,903

2021

29%

764

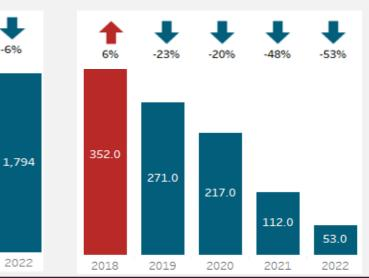
2018

34%

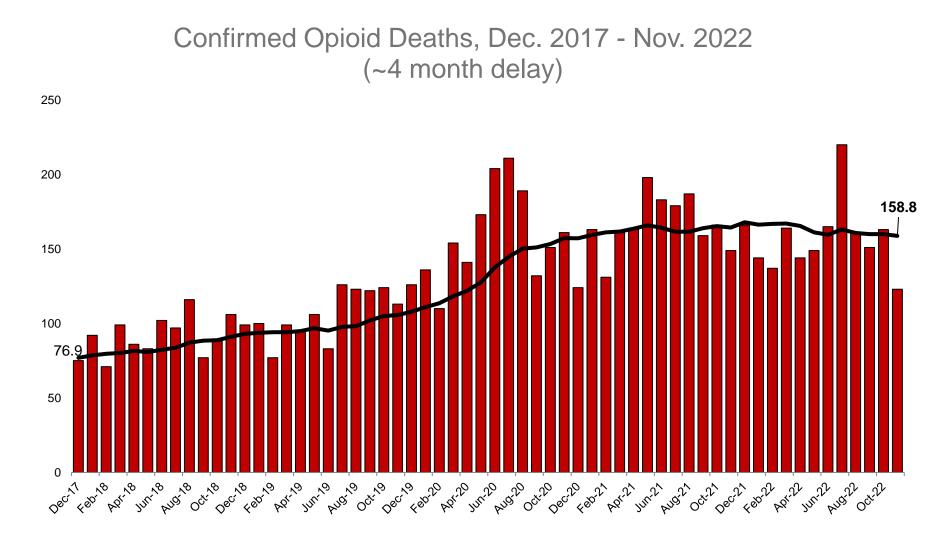
1.023

2019

In 2022, 3% of opioid deaths involved <u>Heroin;</u> Decreasing trend



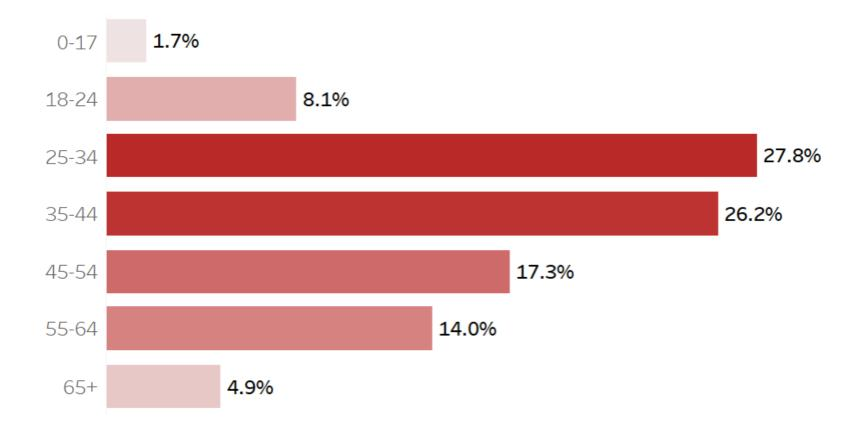
The total number of opioid overdose deaths may be leveling off



Rolling 12 Month Avg

In 2022, two-thirds of <u>opioid deaths</u> were among people aged 25-54.

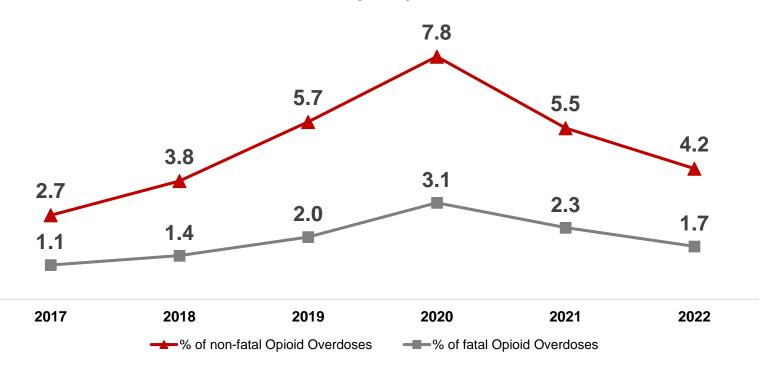
The highest rate of fatalities occurred among 35-44 year-olds (54.0 per 100,000 population).



Among children ages 0-17 in 2022 there were...

- **138** Non-fatal Opioid Overdoses
- **32** Fatal Opioid Overdoses

Fatal and Non-Fatal Opioid Overdoses among children (0-17 Years), 2017-2022

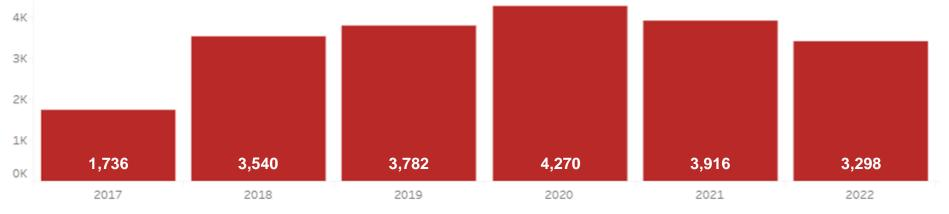


Data Sources:

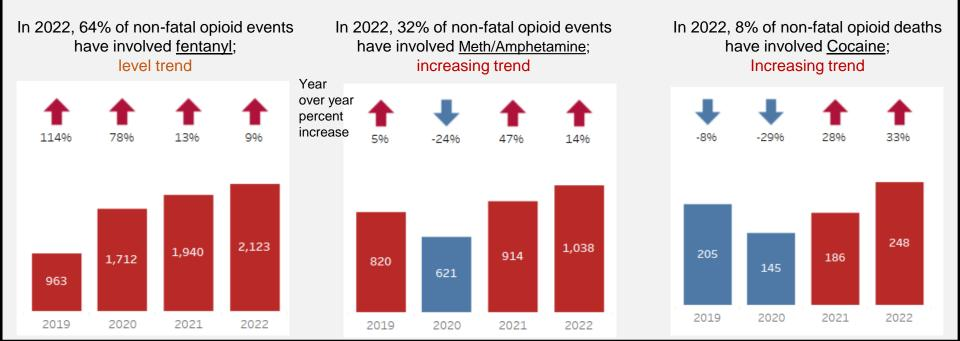
Non-Fatal Overdoses (Arizona - Medical Electronic Disease Surveillance Intelligence System (MEDSIS)) Fatal Overdoses (Arizona Vital Statistics, Death Certificates)

Approximately 9 Arizonans a day had a non-fatal opioid overdose in 2022

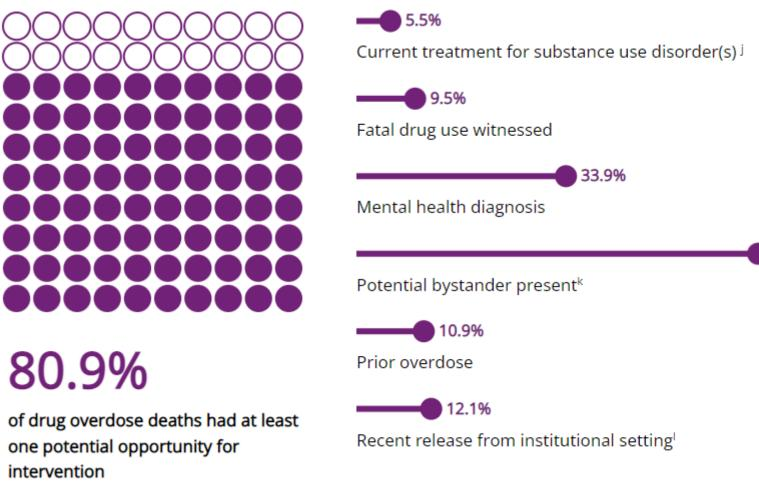
Verified non-fatal opioid overdose events in Arizona by Year, All Years



ADHS Opioid Dashboard: https://www.azdhs.gov/opioid/index.php#dashboards-nonfatal-overdoses



Potential opportunities for intervention (all unintentional drug overdoses in Arizona) include linkages to care or life-saving actions

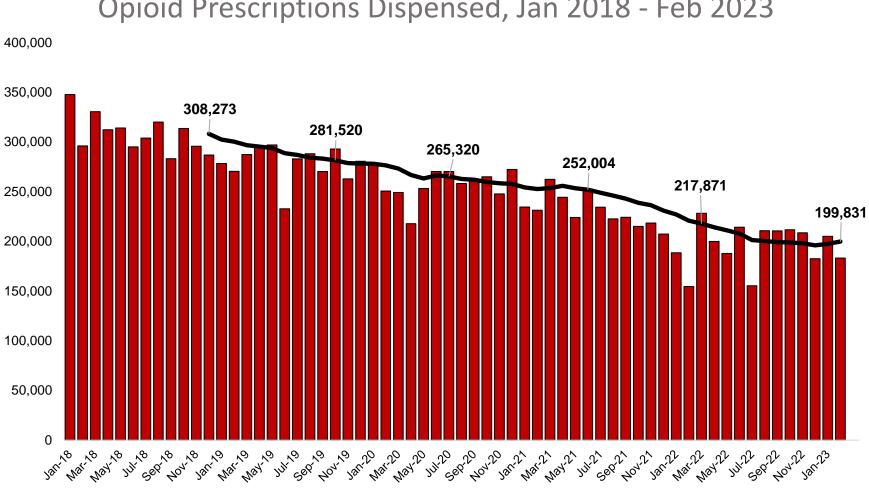


65.0%

Circumstance percentages are only among decedents with an available medical examiner or coroner report

Data Source: SUDORS Dashboard - https://www.cdc.gov/drugoverdose/fatal/dashboard/ (2021)

The number of opioid prescriptions dispensed in Arizona has decreased from 2018 to 2023.



-Rolling 12 Month Avg

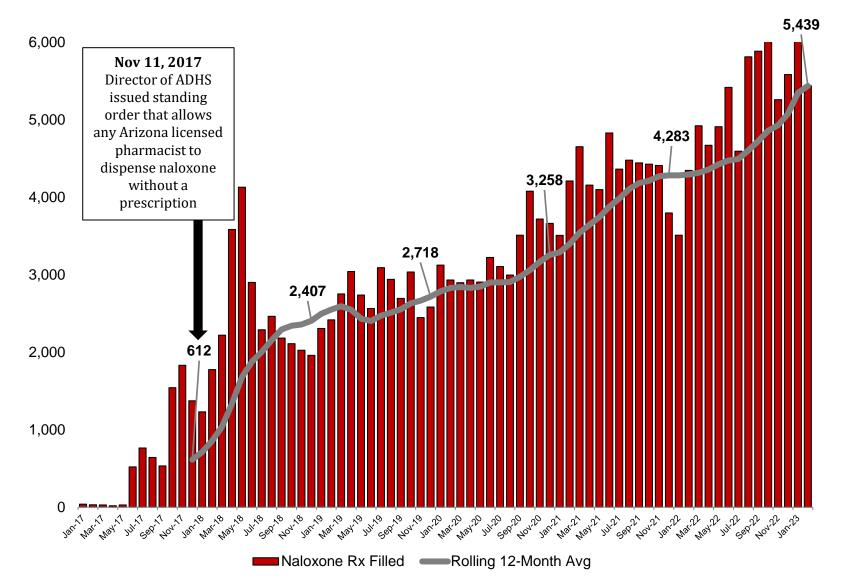
Opioid Prescriptions Dispensed, Jan 2018 - Feb 2023

Data Source: Controlled Substance Prescription Monitoring Program (CSPMP).

Opioid Prescriptions Dispensed

Notes: Rolling average calculated as average number of events in previous 12 months.

The number of naloxone dispensed by pharmacies in Arizona has increased significantly since 2017.



Data Source: Controlled Substance Prescription Monitoring Program (CSPMP). Notes: Rolling average calculated as average number of events in previous 12 months.

For More Information

azdhs.gov/opioid azopioid@azdhs.gov

Sheila Sjolander, MSW Deputy Director sheila.sjolander@azdhs.gov

